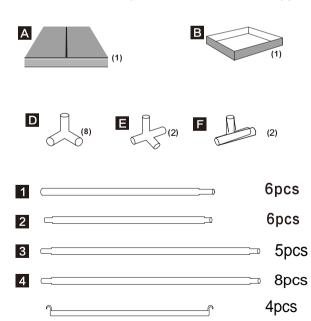


Assebmly Instructions

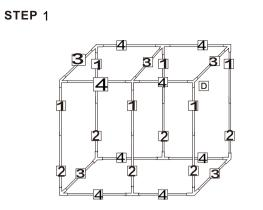
For Tent Size : 220x120x200cm 300x150x200-230cm

COMPONENTS

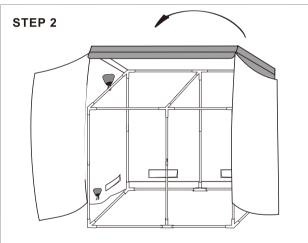
(A)Tent,(B)Floor Tray,(C)Filter Straps, (D-F)Corner Adapter,(1-5)Framework Support



2pcs



Assemble tent frame as above showed.



Unzip all zippers of the tent cover all the way.

First Gently pull up the top of tent shell on the frame make sure all corners are squarely in place. Having a helper makes this process easier.

STEP 3

Then pull the bottom of tent shell under the base of tent frame propertly. Put all hanging bars on the top of frame.

